

Essential LED

Essential LED 4.5-50W GU10 827 220V 36D

Essential LED is an affordable LED spot lamp that is suitable for replacing halogen spot lamps. It provides a natural lighting effect as well as instant energy savings - an environmentally friendly solution. The Philips Essential LED family is designed for spot and general lighting applications in the hospitality, retail and home segments.

Product data

• General Characteristics

Cap-Base GU10 PAR16 [PAR 2inch] Bulb

Rated Lifetime

(hours)

Nominal Lifetime

15000 hr

15000 hr

• Light Technical Characteristics

Color Code Color Designation Warm White

(text)

Beam Angle 36 D

36D [Medium beam] Beam Description 2700 K

Correlated Color

Temperature 380 Lm Luminous Flux

Luminous Intensity Color rendering

index

80 84.44 Lm/W

700 cd

Luminous Efficacy Lamp

Color Temperature 2700 K [CCT 2700K]

380 Lm Rated Luminous Flux LLMF - end nominal 70 %

lifetime

Colour consistency 6 steps Rated Beam Angle 36 D Luminous flux in 90° 345 Lm

• Electrical Characteristics

Wattage 4.5 W Voltage 220 V Line Frequency 50 Hz

Power Factor 0.4 -Lamp Current mA 45 mA Nο Dimmable 50 W Wattage Equivalent Rated Wattage 4.5 W Starting Time 0.5 (max) s instant full light Warm-up Time to

60% Light Outp Suitable for accent

Yes

Α+

lighting

• Temperature Characteristics

T-case maximum 75 C

• Environmental characteristics

Energy Efficiency

Label (EEL)

Energy consumption 5 kWh

kWh/1000h

Measuring Conditions

Switching cycle 50000X

• Product Dimensions

Overall Length C 55 mm Diameter D 50 mm

• Product Data

Order code 929001115541 Full product code 929001115541

Essential LED 4.5-50W GU10 827 Full product name

220V 36D





Essential LED

Order product name Essential LED 4.5-50W GU10 827

220V 36D

Pieces per pack
Packing configuration
Packs per outerbox

Bar code on pack - 8718291762300

EAN1

Bar code on 8718291762317

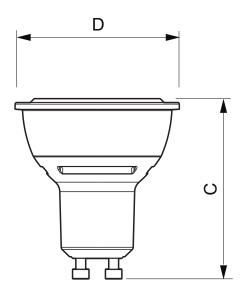
outerbox - EAN3

Logistic code(s) - 929001115541

12NC

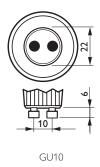
Net weight per piece 0.038 kg

Dimensional drawing

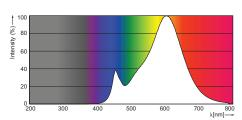


Essential LED 4.5-50W GU10 827 220V 36D

Product	C (Norm)	C1 (Max)	D (Norm)	D1 (Norm)
LED 4.5-50W GU10 827 220V 36D	55	-	50	-



Photometric data



4.5-50 W, 5.7-50 W GU10 PAR16 /827 36D



© 2015 Koninklijke Philips N.V. (Royal Philips) All rights reserved.

Specifications are subject to change without notice. Trademarks are the property of Koninklijke Philips N.V. (Royal Philips) or their respective owners.