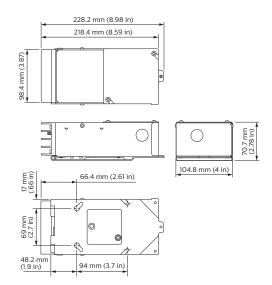


CAPTIVATION Phase Dimmer

Simplifies adding lighting controls to existing projects

The Philips Captivation family of products helps alleviate the often complex and cost-prohibitive hurdle of adding lighting controls to a facility. Captivation controllers can be used as stand alone circuit controllers with off-the-shelf switches, or networked with Philips Dynalite products into an area, building or campus-wide lighting system. The Captivation Phase Dimmer is rated for dimming control of incandescent, electronic low-voltage, magnetic low-voltage and magnetic fluorescent driver loads.

- Full dimming capability 600 W dimming capability at 120V and 277V AC.
- Control to the user Utilizes user selectable standard dimming curves and custom user curves for maximum dimming operation across loads.
- Field adjustable High and low end trims, as well as leading (forward phase) or trailing (reverse phase) dimming. Allows unprecedented support of electronic lowvoltage, LED drivers and fluorescents and traditional tungsten lighting sources.
- Convenient mounting Mounts on to any contractor supplied deep back box.
- Naturally ventilated Integral ventilation means that no forced cooling is required, thereby reducing maintenance.
- 100% compliance Accommodates 'freeair' or piped low voltage control wiring to meet with US and Canadian national code requirements.
- Three dry-contact inputs Software configurable, allowing third-party devices to operate the Captivation controller in standalone mode, or to allow bridging of devices onto a DyNet network.
- UL924 Programmable UL924 rated input on each device for emergency use.
- Motion sensor input Included power supply allows for direct connection of a +24 VDC motion sensor, or Dynalite sensor.
- User control selection Via DyNet or DMX512.



For detailed product information, please refer to the product information pages at www.philips.com/lightingcontrolsna.

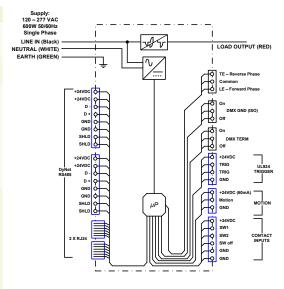


Specifications

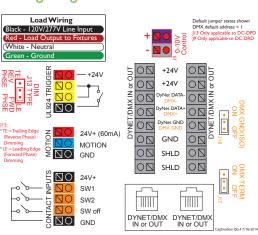
Due to continuous improvements and innovations, specifications may change without notice.

Item	Specification	Details	
Electrical	Input Voltage	120 or 277 VAC (+10% / -15%), 50 / 60 Hz, Dedicated Single Phase branch device. Max 20 A	
	Power Supply Output	60 mA @ 24VDC for external device power 80 mA @ 24VDC for devices on the DyNet bus	
	Output Load Control	Dimming up to 600 W @ 120 VAC & 277 VAC 50 / 60 Hz Rated for incandescent (tungsten & halogen), magnetic low- voltage, electronic low-voltage, and magnetic fluorescent driver	
Control	User Controls	Service button Test button Factory set button	
	Low Voltage Connections	External device 24 VDC power to standalone sensors (60 mA max) 3 dry contact inputs (SW1, SW2, SWOFF) Motion input - active high +24 VDC from sensor (wet contact) UL924 triggers DyNet panic preset 65,534 DMX512 connection DyNet connection	
	Configuration	Configuration and monitoring via Philips Dynalite EnvisionManager software. Programming via Philips Dynalite EnvisionProject software.	
	Operational Control Curves	Linear (fluorescent) Modified Linear (magnetic halogen, LED & ELV) Square Law (incadescent and line voltage halogen) Mark10 (Philips Mark 10) line voltage 2-wire fluorescent dimming	
	Power Wiring	Flying leads Line, Load, Neutral and Ground	
	Data Wiring	CAT5/CAT6 with RJ45 terminations or 18-22 AWG twisted pair RS485 compatible cabling to press release terminals	
	Dimensions (H x W x D)	8.98" x 4.0" x 2.78" (228.2 mm x 104.8 mm x 70.7 mm)	
Physical	Construction	16 gauge galvanized steel	
	Operating Conditions	Temperature: 32 to 122° F (0 to 50° C) ambient Humdity: 10 to 95% non-condensing	
	Storage & Transport	Temperature: -13 to 140 $^{\circ}$ F (-25 to 60 $^{\circ}$ C) ambient Humidity: 10 to 90% non-condensing	
Certification	Compliance	FCC Part 15A, UL916, cUL916, CSA 22.2 No 205, California Title 24 Section 119, 2008 as part of a Dynalite system, RoHS Compliant, Air sealed model available to meet City of Chicago Plenum requirements.	
Options & Ordering	Standard Product - Phase Dimmer I Circuit 0-20 + Relay I Circuit (meeting City of Chicago Plenum requirements) Additional spare box mounting ring (I included with each controller) Additional spare low voltage wire protection grommet (I included with each controller) Captivation Handheld DMX Addressing Unit	DC-DPD-I-IS-I01 (Philips 12NC - 913701252701) DC-DPD-I-IC-I01 (Philips 12NC - 913701254401) DC-RING-001 (Philips 12NC - 913701254902) DC-GROMMET-001 (Philips 12NC - 913701254802)	

Electrical Diagram



Wiring Diagram



Load Compatibility

Load Type	@ 120 V 50/60 Hz	@ 277 V 50/60 Hz
Resistive Load	5A	2.2A
Tungsten Lamp	5A	2.2A
Electronic Driver	5A	2.2A
Magnetic Halogen	5A	2.2A
Electronic Halogen	5A	2.2A







Philips Lighting North America 200 Franklin Square Dr Somerset, NJ, United States Tel: 1-800-526-2731

Email: controls.support@philips.com
Web: www.philips.com/lightingcontrolsna

Philips Lighting Canada 281 Hillmount Road Markham, Ontario L6C 2S3 Specifications subject to change without notice. ©WMGD Pty Ltd Trading as Dynalite. Unit 6, 691 Gardeners Road Mascot 2020 Australia. ABN 33 097 246 921. All rights reserved. Dynalite, DyNet and associated logos are the registered trademarks of WMGD Pty Ltd. Not to be reproduced without permission.