Showline

PHILIPS

SL PUNCHLITE 220



The SL PUNCHLITE 220 is a high performance luminaire, delivering a powerful blended beam. Rated for outdoor use, the PUNCHLITE is ideal for large outdoor stages and permanent outdoor applications.

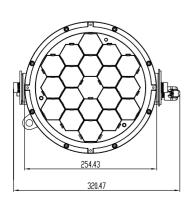
The innovative and large motorized zoom range of 8-40 degrees delivers flexibility to your lighting design. Highlight performers, objects or building elements with a narrow shaft of light, or flood a wide area with a powerful wash of colour.

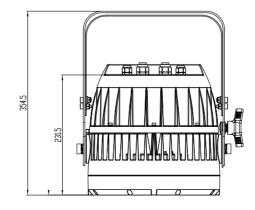
Configure the PUNCHLITE remotely via RDM, or locally through the comprehensive Showline LCD menu system. The robust split yoke allows quick setup in any orientation, and the optional accessory holder allows the use of third party accessories to shape and control the beam.

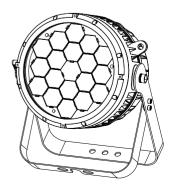
Features:

- Rugged Construction
- 18pcs High Quality LEDs for exceptional output and colour
- IP65 for wet locations and outdoor use
- Motorized optical system, featuring unmatched zoom range (8°-40°) and delivering fully blended even light
- HSIC(Hue, Saturation, Intensity, Colour Temperature) operation mode
- 8 or 16 bit DMX-512A operation for smooth stepless fades
- On-board LCD Menu System for addressing and setup
- Remote configuration available via RDM
- 5pin DMX-512A(RDM) IN and THRU connections

Drawing Diagram:







Showline



Technical Specifications:

Version: Features:

SL PUNCHLITE 220, IP65 Double yoke for floor standing or hanging

Silent passive cooling Optics:

Harmonize color calibration 8-40 degree beam angle

IP65 Power and DMX IN/THRU connections 18 high power RGBW LEDs

Controls: Physical:

DMX-512A(RDM) 100 - 240VAC. 230W

Local LCD control 320mm x 254mm x 252mm / 12.6" x 10" x 9.9"

Master/Slave 10.4 kgs / 23.01 lbs CE/C-Tick/cETL

Modes: Luminance: HSIC 3500 lumens RGBW 8 bit CRI/CQS: 90 (RGBW) RBGW 16 bit

Ordering Information:

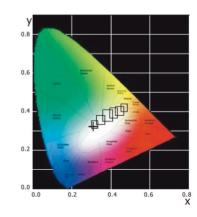
88-095-6092-36 SL Punchlite 220 Color Par RGBW, IP65

SLPUNCHLITE220

89-020-6090-00 28-002-1450-00	Accessory Mounting Kit for Four Leaf Barndoor (20BDSF2020) SL Punchlite 220 Top Hat
17-017-0756-00	I metre mains input cable, IP connector to bare end
17-017-0755-00	I metre mains output cable, IP connector to bare end
17-003-0113-00	I metre mains input cable, IP connector to UL3 plug
17-017-0754-00	I metre mains output cable, IP connector to UL3 socket
17-017-0729-00	I metre DMX input cable, IP Connector to female 5 pin XLR
17-017-0753-00	I metre DMX output cable, IP Connector to male 5 pin XLR

Harmonize Color Calibration Technology

At the heart of all Showline products is Philips Harmonize Calibration technology. Harmonize is a proprietary, advanced LED color matching system, consisting of 3 correction modules: RGB, RGBW and CoolWhite/Warm White. Every Showline fixture undergoes rigorous testing to provide you with consistent control of color and intensity as well as output of the highest quality.



Philips Group 2014. All rights reserved.

The Company reserves the right to make any variation in design or construction to the equipment described. E&OE. Philips Entertainment delivers fully integrated lighting solutions; from simple lamps to complete systems designed with the specific needs of the entertainment and specialized display lighting markets.

www.philips.com/showline

Philips Entertainment U.S. 10911 Petal Street Dallas,TX 75238 Tel:+1 214647 7880 Fax: +1 214647 8030

Philips Entertainment Lighting Asia Limited Unit C, I4/F, Roxy Industry Centre No. 41 - 49 Kwai Cheong Road Kwai Chung, N.T. Hong Kong Tel: +852 27969786 Fax: +852 27986546

Philips Entertainment Group Europe Rondweg Zuid 85 Winterswijk 7102 JD Netherlands Tel: +31 543-542343 Fax: +31 53 4500425

Philips Entertainment New Zealand 19 - 21 Kawana Street, Northcote Auckland 0627, New Zealand Tel: +64 9481 0100 Fax: +64 9481 0101