PHILIPS ADVANCE

(F)

LED Driver

Xitanium

75W 120-277V 1.05A 0-10V XI075C105V070CNY2



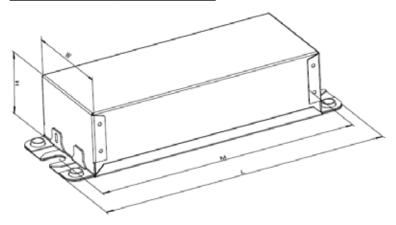
Long-lasting and low maintenance, LED-based light sources are an excellent solution for all lighting applications. For optimal performance, these solutions require reliable drivers matching the long lifetime of the LEDs. The Philips Advance Xitanium LED Outdoor Driver portfolio offers a range of products specially designed to operate LED solutions in outdoor applications. These drivers are designed for hard-wired integration into outdoor luminaires for the most rugged applications. They operate to specification under wide temperature and electrical ranges to ensure reliability.

Specifications

Input Voltage (Vrms)	Output Power (W)	Output Voltage (V)	Output Current (A)	Efficiency@ Max Load and 70°C Case	Max. Case Temp. (°C)	Input Current (Arms)	Max. Input Power (W)	Inrush Current (A _{pk} /10%- µs)	THD @ Max. Load	Power Factor @ Max. Load	Surge Protection Common/ Diff (KV)	Weight (Lbs/kgs)	Envir. Protection Rating
120	75	22 72	105	89.5	00	0.70	0.4	38 / 209	<10%	> O OF	4/4	1 52 /0 57	UL Dry &
277	75	32 - 72	1.05	91	80	0.30	93 / 190 <10%	<10%	>0.95 4/4	1.53/0.57	Damp		

Enclosure

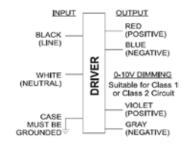
	In. (mm)	
Case Length	5.43 (138.00)	
Case Width	2.32 (59.00)	
Case Height	1.50 (38.00)	
Mounting Length	5.98 (152.00)	
Mounting Width	1.69 (42.88)	
Overall Length	6.61 (168.00)	



UL Conditions of Acceptability:

Please contact your Philips representative for a copy of the latest UL Conditions of Acceptability (COA).

Wiring Diagram



Input and output use lead-wires.

Lead-wires are 18AWG 105C/600V solid copper per UL1452.

Lead Length outside enclosure: 270 mm (±30mm) on input, output and dimming wires.

Dimming	Dimming Range	Minimum Output Current (A)	Other Comments
0-10V Analog Class 1 and 2 Wiring	10% ~ 100%	0.105	Dimming source current: 150 µA (±3%)

Electrical Specifications

All the specifications are typical and at 25°C Tcase unless specified otherwise.

Features

- · 50,000+ hour lifetime1
- · High drive current
- · Isolated 0-10V dimming
- \cdot New housing with high thermal capability

Benefits

- Enables high lumen per dollar fixture designs
- Helps to maximize energy savings and allows application specific light levels
- Allows luminaire designs for ambient environments

Application

- Area
- · Roadway
- · Parking garages
- Floodlights
- Philips Advance Xitanium LED Drivers are designed and manufactured to engineering standards correlating to an average life expectancy of 50,000 hours of operation at maximum rated case temperature. Minimum 90% survivals based on MTBF modeling.

Product Data

Order Information	
Order Code	XI075C105V070CNY2M
Full Product Code	XI075C105V070CNY2M (Mid-Pack, 12pcs/Box)
Full Product Name	XITANIUM 75W 1.05A 0-10V Dimming
Line Voltage	120-277Vac_rms
Line Current	0.70A @ 120V, 0.30A @ 277V
Line Frequency	50/60Hz
Min. Mains Voltage Operational	108V
Max. Mains Voltage Operational	305V
THD (total)	Refer to graph
Power Factor (PF)	Refer to graph
Efficiency	Refer to graph
Inrush Current	Per NEMA 410
Lightning Surge Protection	Refer to table
Output Information	
Output Voltage Range	32Vdc to 72Vdc
Maximum Open Circuit Voltage	150V
Output Current	15% max @ max lout and max Vout
(ripple = peak to average / average)	Low frequency (≤120 Hz) content <5%
Protections	Short Circuit and Open Circuit Protection for LED + and LED –
Operating Ambient Temp. Range	-40°C to +55°C
Max Case Temperature (Tcase)	80°C
Features	
Interfaces	0-10V Dimming
0-10V Dimming Specifications	150μA ± 3% source current from driver. See dim curve for detail.
Environment & Approbation	
Environmental Protection Rating	UL dry and damp
Agency Approbations	UL879, UL1012, UL935, (cRUs/CSA)
Electromagnetic Compliance	FCC Title 47 Part 15 Class A
Isolation	Refer to table
Audible Noise	<24dB Class A
· · · · · · · · · · · · · · · · · · ·	

Electrical Specifications

All the specifications are typical and at 25°C Tcase unless specified otherwise.

0-10V Dimming Curve:

Dimming source current from the driver: 150µA (±3%) (@ 0<Vdim<8V)

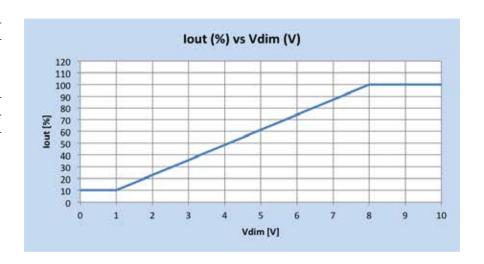
LED Current Tolerance at 1050mA ≤ 5% over temperature and component variations

Minimum Dim Level (nominal): 105 mA

Maximum output voltage on the dimming wires: 12V

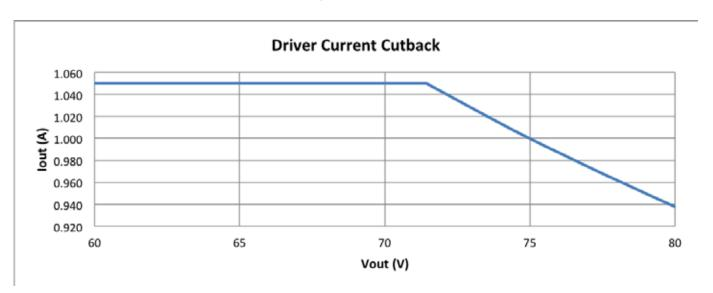
Approved Dimmer List

Manufacturer	Manufacturer Part Number
Lutron	Visit www.lutron.com/ advance for a list of dimmers (Mark VII) that will work with sthis driver
Leviton	IllumaTech IP7 series
Philips	Sunrise - SR1200ZTUNV



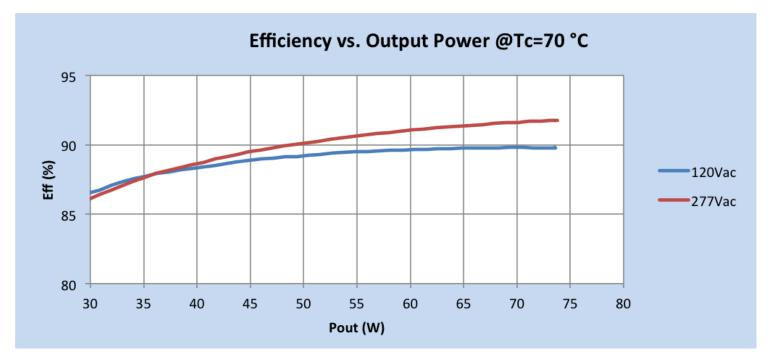
Driver Current Cutback

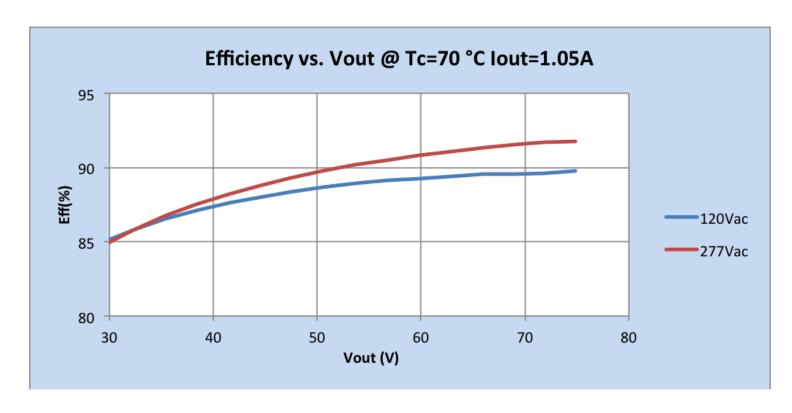
The Driver Current Cutback feature provides for an increased output voltage with a reduced output current during abnormal LED operation, such as cold weather starting.



Performance Characteristics

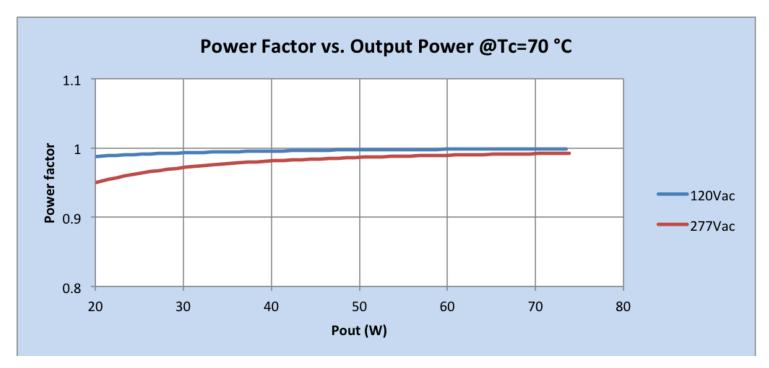
Based on measurements on a typical sample. The accuracy of the measurements is within the tolerance of the measurement instruments. The graphs are meant to be a guideline and not a specification.

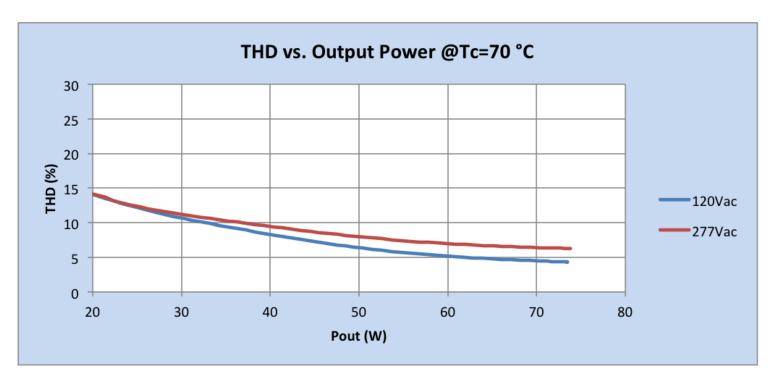




Performance Characteristics

Based on measurements on a typical sample. The accuracy of the measurements is within the tolerance of the measurement instruments. The graphs are meant to be a guideline and not a specification.

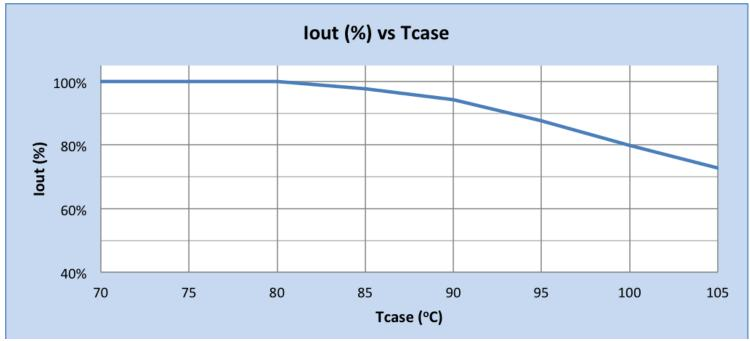




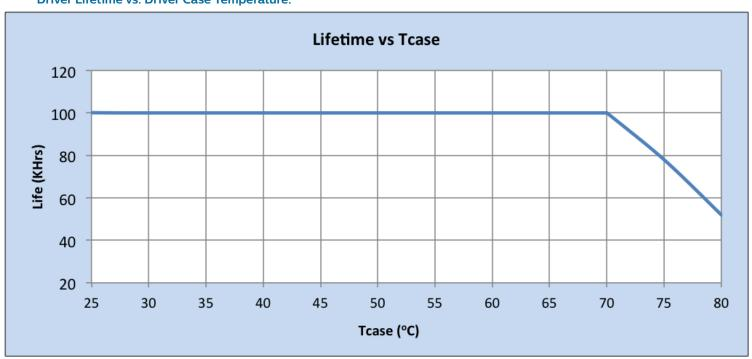
Electrical Specifications

All the specifications are typical and at 25°C Tcase unless specified otherwise.

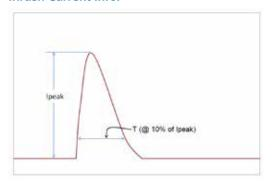
Output Current vs. Driver Case Temperature:



Driver Lifetime vs. Driver Case Temperature:



Inrush Current Info:



Vin	Ipeak	T (@ 10% of Ipeak)	
120 Vrms	38A	209µs	
277 Vrms	93A	190µs	

Inrush current is measured at peak of the corresponding line voltage, source impedance per NEMA 410.

Lightning Surge Info:

ANSI Surge Type	Differential Mode (L-N)	Common Mode (L-G, N-G, L&N-G)
1.2/50µs Combination	4kV	4kV
Wave (w/t 2Ω)		

Isolation:

			0-10V	
Isolation	Input	Output	(Class 1 & 2)	Enclosure
Input	NA	2xU+1kV	2.5KVac	2xU+1kV
Output	2xU+1kV	NA	2.5KVac	2xU+1kV
0-10V (Class 1 & 2)	2.5KVac	2.5KVac	NA	2xU+1kV
Enclosure	2xU+1kV	2xU+1kV	2xU+1kV	NA





© 2014 Koninklijke Philips N.V. All rights reserved. Philips reserves the right to make changes in specifications and/or to discontinue any product at any time without notice or obligation and will not be liable for any consequences resulting from the use of this publication. philips.com/leddrivers



Philips Lighting North America Corporation 10275 W. Higgins Road, Rosemont IL 60018 Tel: 800-322-2086 Fax: 888-423-1882 Customer/Technical Service: 800-372-3331 OEM Support: 866-915-5886

Imported by: Philips Lighting A division of Philips Electronics Ltd. 281 Hillmount Rd, Markham, ON, Canada L6C 2S3 Tel. 800-668-9008