# PHILIPS ADVANCE

### LED Driver

### Xitanium

72W 120-277V 3.0A 0-10V XI072C300V024CNS1





Intertek
Class P
Conforms to UL STD 8750
Certified to CAN/CSA STD
C22.2 No. 250.13



For Dry and Damp Location erformance and reliable

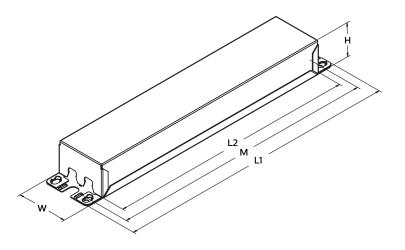
The Philips Advance Xitanium portfolio provides high-performance and reliable driver solutions for lighting applications. The Xitanium LED drivers with both constant voltage (CV) and constant current (CC) mode are compatible with respective loads and allow the user to utilize the same driver for CV and CC applications. The drivers provide general illumination for outdoor applications, including LED signs and canopy lights. They can also be used in indoor CV applications such as strip and bar lights or under-cabinet lighting, ambient lighting and low-bay and high-bay industrial lighting.

#### **Specifications**

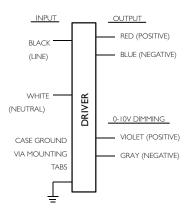
Input Voltage (Vac)	Output Power (W)	Output Voltage (V)	Output Current (A)	Efficiency@ Max. Load and 75°C Case	Max. Case Temp. (°C)	Input Current (A)	Max. Input Power (W)	THD @ Max. Load (%)	Power Factor @ Max. Load	Surge Protection (Combi- Wave, KV)	Envir. Protection Rating
120	72	12-24 CC Mode	3.0	87	- 85°C	0.7	85 <10%	0% >0.95	4	UL damp & dry	
277				88		0.3	85	<10%	70.95 4	4	and Type HL

#### **Enclosure**

	In. (mm)
Case Length (L2)	8.34 (211.7)
Case Width (W)	1.70 (43.1)
Case Height (H)	1.12 (28.5)
Mounting Length (M)	8.89 (225.8)
Overall Length (L1)	9.45 (240)



#### **Wiring Diagram**



Dimming	Dimming Range (with specified dimmers)	Minimum Output Current (A)	
0-10V Analog Class 1 and 2 Wiring	10% ~ 100%	0.3	

#### **Features**

- · 50,000+ hour lifetime<sup>1</sup>
- · Excellent thermal performance
- Can be used in constant current (CC) or constant voltage (CV) mode<sup>2</sup>

#### **Benefits**

- $\cdot$  Enables long life luminaire designs
- Allows luminaire designs for a wide range of ambient environments

#### **Application**

- · Area
- · Roadway
- · Ambient, bar and strip lights
- Exterior and canopy lighting

#### **Electrical Specifications**

All the specifications are typical and at  $25^{\circ}\text{C}$  Tcase unless specified otherwise.

#### **Product Data**

Order Information					
Full Product Code	XI072C300V024CNS1M (Mid-Pack, 20pcs/Box) 12NC: 929001708013				
Line Frequency	50/60Hz				
Min. Mains Voltage Operational	108 Vac				
Max. Mains Voltage Operational	305 Vac				
Output Information					
Maximum Open Circuit Voltage	24Vdc				
Output Current Ripple (in CC mode) (ripple = peak to average / average)	15% max. @ max. lout Low frequency (≤120 Hz) content <5%				
Output Current Tolerance (at maximum output current)	<5%				
CV Mode Load Type	Active CV loads not recommended				
CV Mode Load Range	0.1 - 3.0Adc				
Protections	Short Circuit, Open Circuit Protection for LED + and LED – and Temperature Foldback				
Features					
0-10V Dimming <sup>3</sup>	150µA (±3%) source current from driver. See dim curve for detail.				
Environment & Approbation					
Operating Ambient Temp. Range	-40°C to +55°C				
Max. Case Temperature (Tcase)	85°C				
Agency Approbations	UL 8750, CSA 250.13 Class P				
Electromagnetic Compliance	FCC Title 47 Part 15 Class A				
Audible Noise	<24dB Class A				
Weight	1.4 Lbs / 0.63 kgs				
	·				

<sup>1.</sup> Philips Advance Xitanium LED drivers are manufactured to engineering standards correlating to a designed and average life expectancy of 50,000 hours of operation at maximum rated case temperature. Minimum 90% survivals based on MTTF modeling.

<sup>2.</sup> For active constant voltage (CV) loads, operation with desired CV loads must be verified for the load range specified in the end application.

<sup>3. 0-10</sup>V dimming only applicable in constant current (CC) mode.

#### **Electrical Specifications**

All the specifications are typical and at 25°C Tcase unless specified otherwise.

#### **0-10V Dimming Curve**

Dimming source current from the driver:  $150\mu A$  (@ 0 < Vdim < 8V)

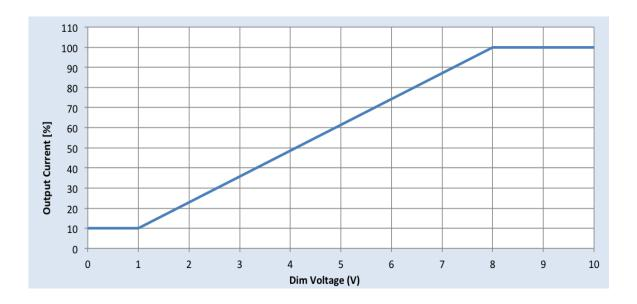
Minimum dim level: Factory default 10% of Iout

Maximum output voltage on the dimming wires: 12V

0-10V dimming is applicable in CC mode only. Max voltage of load at the output of the driver should be less than 23.5V to be in CC mode.

#### **Approved Dimmer List**

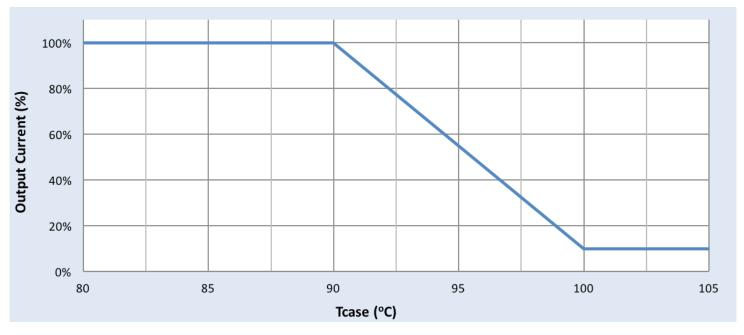
Manufacturer	Manufacturer Part Number		
Lutron	Visit www.lutron.com/ advance for a list of dimmers (Mark VII) that will work with this driver		
Leviton	IllumaTech IP7 series		
Philips	Sunrise - SR1200ZTUNV		



#### **Electrical Specifications**

All the specifications are typical and at  $25^{\circ}\text{C}$  Tcase unless specified otherwise.

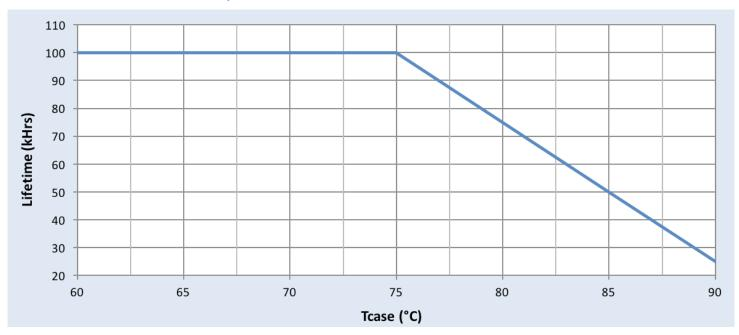
#### **Output Current Vs. Driver Case Temperature**



#### Note

There is ±5°C tolerance on the driver case temperature.

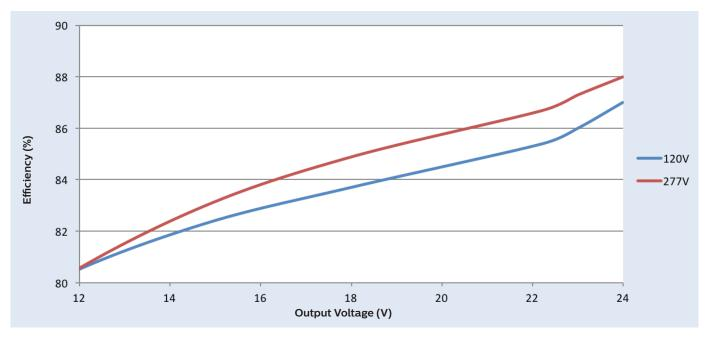
#### **Driver Lifetime Vs. Driver Case Temperature**



#### **Performance Characteristics**

Based on measurements on a typical sample at  $75^{\circ}$ C case. The accuracy of the measurements is within the tolerance of the measurement instruments.

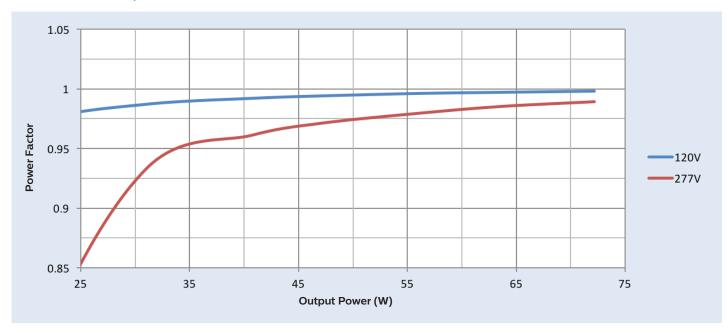
#### **Efficiency Vs. Output Voltage**



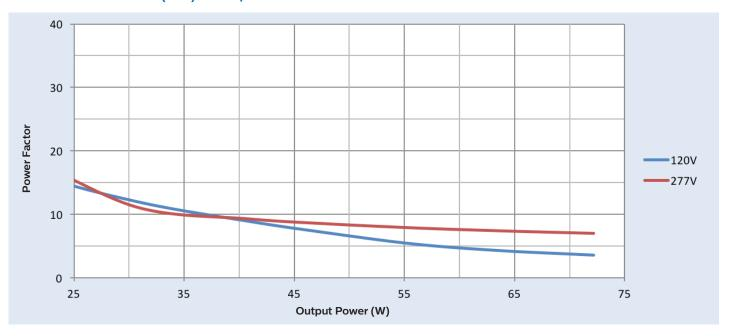
#### **Performance Characteristics**

Based on measurements on a typical sample at  $75^{\circ}$ C case. The accuracy of the measurements is within the tolerance of the measurement instruments.

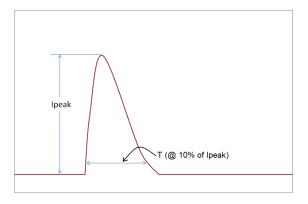
#### **Power Factor Vs. Output Power**



#### Total Harmonic Distortion (THD) Vs. Output Power



#### **Inrush Current Info**



Vin	lpeak	T (@ 10% of Ipeak)	
120 Vrms	27.7A	187.5µS	
277 Vrms	87A	178µS	

Inrush current is measured at peak of the corresponding line voltage. Source impedance per NEMA 410.

#### **Lightning Surge Info**

ANSI Surge Type	Differential Mode (L-N)	Common Mode (L-G, N-G, L&N-G)	
1.2/50 $\mu$ s Combination Wave (w/t 2 $\Omega$ )	4kV	4kV	

#### Isolation

Isolation	Input	Output	0-10V	Enclosure
Input	NA	2xU+1kV	2.5kV	2xU+1kV
Output	2xU+1kV	NA	2.5kV	500
0-10V	2.5kV	2.5kV	NA	2xU+1kV
Enclosure	2xU+1kV	500	2xU+1kV	NA

U = Max. input voltage

© 2017 Koninklijke Philips N.V. All rights reserved. Philips reserves the right to make changes in specifications and/or to discontinue any product at any time without notice or obligation and will not be liable for any consequences resulting from the use of this publication. philips.com/leddrivers



Philips Lighting North America Corporation 10275 W. Higgins Road, Rosemont IL 60018 Tel: 800-322-2086 Fax: 888-423-1882 Customer/Technical Service: 800-372-3331 OEM Support: 866-915-5886

Philips Lighting Canada Ltd. 281 Hillmount Rd, Markham, ON, Canada L6C 2S3 Tel. 800-668-9008