
# **PHILIPS**

### LED Modules

#### Fortimo

FastFlex 2x2/730 Gen 3 DA



The Philips Fortimo LED system FastFlex gen 3 portfolio has been designed to offer a suitable solution to OEMs who want to distinguish themselves through their fixture design and speed to market, as well as OEMs wanting to differentiate their propositions based on optical (photometric) performance. As a result, the standard Philips Fortimo LED modules FastFlex 2x8 and 2x4 gen 3 are designed for OEMs looking for a "one-stop shop" where board and lenses are provided by Philips to help support a short fixture development cycle while enabling good optical flexibility with FastFlex's eight standard light distributions. For OEMs looking to have a unique photometric performance, the Fortimo FastFlex differentiation family (gen 3 DA and DS) is designed to operate together with third-party lenses, enabling a broad number of possible optical configurations and allowing the use of standard components for a unique photometric result.

#### **Basic Configuration**



To operate a system you will need one or more Fortimo FastFlex DS LED boards and a compatible Philips Advance Xitanium LED driver.

## Fortimo LED module FastFlex 2x2/730 gen 3 DA

#### **Features**

- State-of-the-art specifications
- Temperature and driving current designed for fixture optimization
- Optical flexibility via third-party lenses
- Flexible lumen output
- $\cdot$  Range of CCT and CRI versions

#### Benefits

- Enables OEM optical differentiation with lenses from third-party portfolios matching every project's needs
- Unparalleled lumen-per-watt for fixture performance

#### Application

- Road lighting
- $\cdot$  Urban street lighting
- $\cdot$  Flood and area lighting
- Tunnel lighting
- High-bay lighting

#### **Logistical Data**

Specification item	Value
Product Name	Fortimo FastFlex 2x2/730 gen 3 DA LED board
Product Number	9290 015 22206
Pieces per Box	25
Approval Marks	CE, ENEC, UL
RoHS and Reach	Compliant with European Directives

#### **Operating Conditions**

Specification item	Value	Unit	Condition
Reference Output Current	530	mA	
Reference Case Temperature	75	°C	
Max Tc	85	°C	
Ambient Temperature	25	°C	Temperature outside luminaire
Min Driver Current	100	mA	
Max Driver Current	1,050	mA	
Max ∆T (Tambient -Tcase)	50	°C	
Min Ambient Temperature	-40	°C	

#### **Released System Combinations**

For system combination possibilities and drivers' compatibility, please visit the Philips Easy Design-in Tool website: <u>https://www.na.easydesignintool.philips.com/select-module/7;jsessionid=940A11F3F44FC8E0746C63A3383A2122</u>

#### Performance Characteristics (under reference operating If and Tcase = 75°C)

Specification item	Min	Тур	Max	Unit
Lumen Output	725	811	912	lm
Efficacy	-	137	-	lm/W
Power Consumption	-	6	-	W
Forward Voltage	-	11.5	12.5	V
Working Voltage (between input to metal mounting plate)	-	-	400	Vdc
Surge Protection @ Module Level	-	-	6	KV
Correlated Color Temperature (CCT)	-	3045	-	К
Color Rendering Index (CRI)	-	70	-	Ra
Initial Color Accuracy	-	4	-	SDCM
Color Accuracy at 55,000 hours	-	-	7	SDCM
Lumen Maintenance	>55,000*	-	-	hour
Product Lifetime	>55,000*	-	-	hour

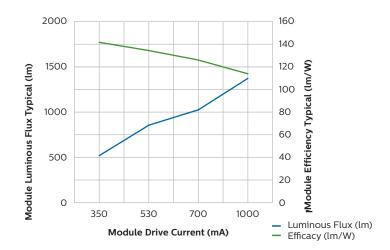
\*Charts presenting module's Tc and current vs. expected lifetime (up to 100,000 hours), as well as module's Tc and current vs. expected lumen depreciation (L70 and above) are available via your sales representative.

Note: The lumen output is specified at board level (lens optical loses not included). When using standard Fortimo FastFlex lenses, optical losses of 4% need to be taken into account.

Note: Philips maintains a tolerance of ± 7% on luminous flux, ± 2 on CRI measurements and ± 5% on CCT measurements.

Driver Current	Typ Luminous	Typ Efficacy	Typ Thermal	Type Power	Max Power
(mA)	Flux (lm)	(lm/W)	Power (W)	(W)	(W)
350	566	147	2.3	3.9	4.3
530	811	137	3.7	6	6.6
700	1008	126	5.2	8.1	8.9
1050	1370	115	8.2	12.1	13.3

The Fortimo FastFlex gen 3 has been specified with a typical color consistency of 4 SDCMs at the beginning of its lifetime. Application conditions may affect how color consistency of the product changes during the given lifetime of the product. In the case of the Fortimo FastFlex DA an DS versions, variations at the lens of your section need to be taken into account.

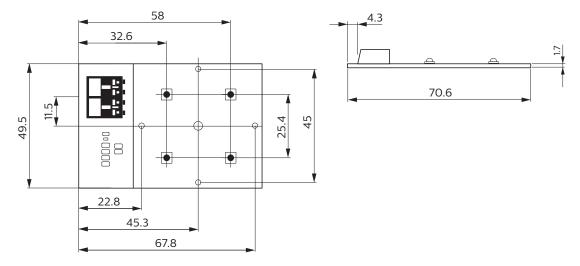


Temp T <sub>c</sub> Current	55°C	65°C	75°C	85°C
350 mA	~	~	~	~
530 mA	~	~	~	~
700 mA	~	~	V	~
1050 mA	~	~	~	<55Kh

## Fortimo LED module FastFlex 2x2/730 gen 3 DA

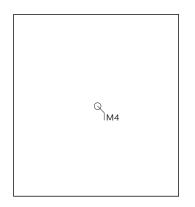
#### **Mechanical Characteristics**

Dimensions in mm

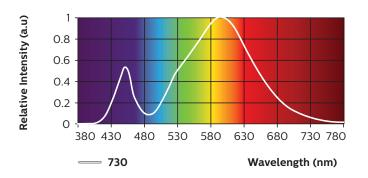


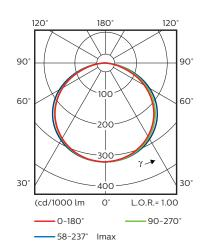
Fortimo FastFlex LED module assembly

Mounting hole pattern for FastFlex DA 2x2



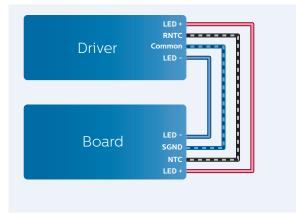
#### **Optical Characteristics**





#### **Electrical Characteristics**

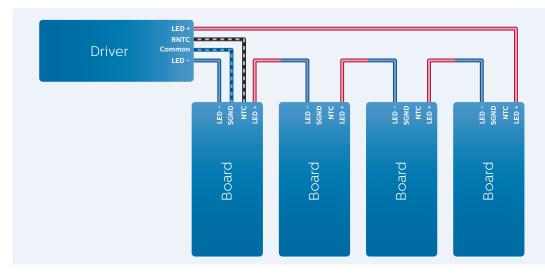
Connection between driver and Fortimo FastFlex module



Signal	Description	
LED+	LED driver current input (+)	
LED-	Power ground (-)	
NTC	Temperature sensor (RNTC)	
SGND/Common	Signal ground	

The temperature protection has been implemented with an NTC resistor in series with a fixed resistor where the fixed resistor has a value 1.1 kOhm and the NTC has a value of 15 kOhm (e.g., Murata NCP15XW153E03RC or equivalent).

It is recommended to use solid wire AWG 20-22 ( $0.5 \text{ mm}^2$ - $0.33 \text{ mm}^2$ ) with suitable isolation (depending on the application). It is recommended to use Molex Lite-trap specification for strip length and tolerance for wiring (spec.= 8 +/-0.5 mm).



If a system consists of multiple Fortimo FastFlex boards connected to a single driver:

- the first board connected to the driver is the master
- only this board is monitored by the NTC.

© 2016 Philips Lighting Holding B.V. All rights reserved. Philips reserves the right to make changes in specifications and/or to discontinue any product at any time without notice or obligation and will not be liable for any consequences resulting from the use of this publication. philips.com/ledmodulesna



Philips Lighting North America Corporation 10275 W. Higgins Road, Rosemont IL 60018 Tel: 800-322-2086 Fax: 888-423-1882 Customer/Technical Service: 800-372-3331 OEM Support: 866-915-5886

Philips Lighting Canada Ltd. 281 Hillmount Rd, Markham, ON, Canada L6C 2S3 Tel. 800-668-9008

Multiple boards on one driver