PHILIPS

LED Modules

Fortimo FastFlex

2x4/740 gen3







The Philips Fortimo FastFlex LED system gen 3 portfolio has been designed to offer a suitable solution to OEMs who want to distinguish themselves through their fixture design and speed to market, as well as OEMs wanting to differentiate their propositions based on optical (photometric) performance. As a result, the standard Fortimo FastFlex gen 3 2x8 and 2x4 are designed for OEMs looking for a "one-stop shop" where board and lenses are provided by Philips to help support a short fixture development cycle while enabling good optical flexibility with FastFlex's eight standard light distributions. For OEMs looking to have a unique photometric performance, the new Fortimo FastFlex differentiation family (DA and DS gen 3) are designed to operate together with third-party lenses, enabling a broad number of possible optical configurations and allowing the use of standard components for a unique photometric result.

Basic Configuration



To operate a system you will need one or more FastFlex DS LED boards and a compatible Philips Advance Xitanium LED driver.

Features

- State-of-the-art specifications
- Temperature and driving current designed for fixture optimization
- \cdot Optical flexibility via third-party lenses
- \cdot Flexible lumen output
- \cdot Range of CCT and CRI versions

Benefits

- Enables OEM optical differentiation with lenses from third-party portfolios matching every project's needs
- Unparalleled lumen-per-watt for fixture performance

Application

- Road lighting
- \cdot Urban street lighting
- \cdot Flood and area lighting
- Tunnel lighting
- High-bay lighting

Logistical Data

Specification item	Value
Product Name	Fortimo FastFlex LED board 2x4/740 DA gen3
Product Number	9290 009 55306
Pieces per Box	25
Approval Marks	CE, ENEC, UL
RoHS and Reach	Compliant with European Directives

Operating Conditions

Specification item	Value	Unit	Condition	
Reference Output Current	530	mA		
Reference Case Temperature	75	°C		
Max Tc	85	°C		
Ambient Temperature	25	°C	Temperature outside luminaire	
Min Driver Current	100	mA		
Max Driver Current	1,050	mA		
Max ΔT (Tambient -Tcase)	50	°C		
Min Ambient Temperature	-40	°C		

Released System Combinations

For system combination possibilities and drivers' compatibility, please visit the Philips Easy Design-in Tool website: <u>https://www.na.easydesignintool.philips.com/select-module/7;jsessionid=940A11F3F44FC8E0746C63A383A2122</u>

Performance Characteristics (under reference operating If and Tcase = 75°C)

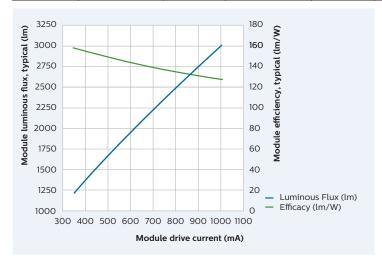
Specification item	Min	Тур	Max	Unit
Lumen Output	1550	1753	1950	lm
Efficacy	117	148	-	lm/W
Power Consumption	10.6	11.9	13.2	W
Forward Voltage	-	22.4	25	V
Working Voltage (between input to metal mounting plate)	-	-	400	lm/W
Surge Protection @ Module Level	-	-	6	KV
Correlated Color Temperature (CCT)	-	3985	-	К
Color Rendering Index (CRI)	-	70	-	Ra
Initial Color Accuracy	-	4	-	SDCM
Color Accuracy at 55,000 hours	-	-	7	SDCM
Lumen Maintenance	>55,000*	-	-	hour
Product Lifetime	>55,000*	-	-	hour

*Charts presenting module's Tc and current Vs expected lifetime (Up to 100,000 hours), as well as module's Tc and current Vs expected lumen depreciation (L70 and above) are available via your sales representative.

Note: The lumen output is specified at board level (lens optical loses not included). When using standard Fortimo Fastflex lenses, optical losses of 4% need to be taken into account.

Note: Philips maintains a tolerance of ± 7% on luminous flux, ± 2 on CRI measurements and ± 5% on CCT measurements.

Driver current	Typ Luminous	Typ efficacy	Typ thermal	Type power	Max power
(mA)	flux (lm)	(lm/W)	power (W)	(W)	(W)
350	1215	158	4.3	7.7	8.6
530	1753	148	7	11.9	13.2
700	2225	139	10	16	17.8
1050	3060	128	15.3	23.9	26.1



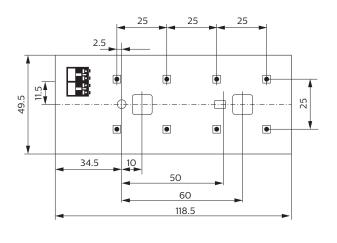
The Fortimo FastFlex Gen 3 has been specified with a typical color consistency of 4 SDCMs at the beginning of its lifetime. Application conditions may affect the way how color consistency of the product changes during the given lifetime of the product. In the case of the Fortimo FastFlex DA an DS versions, variations at the lens of your section need to be taken into account.

Temp T _c Current	55°C	65°C	75°C	85°C
350 mA	~	r	~	~
530 mA	~	V	V	~
700 mA	~	V	V	~
1050 mA	~	~	~	<55Kh

Note : Values supported in the Fortimo FastFlex version with SKU: 103136275

Mechanical Characteristics

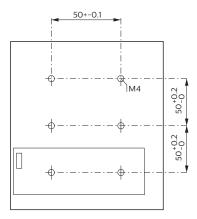
Dimensions in mm



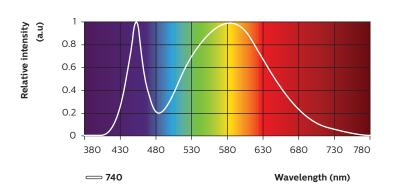


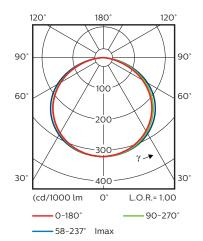
FastFlex LED module assembly

Mounting hole pattern for FastFlex 2x4



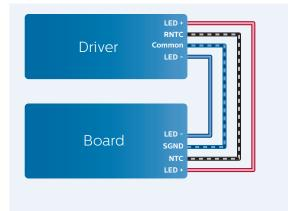
Optical Characteristics





Electrical Characteristics

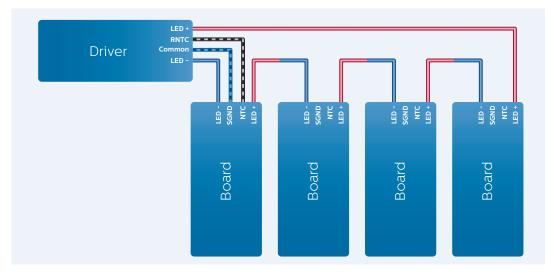
Connection between driver and FF-module



Signal	Description		
LED+	LED driver current input (+)		
LED-	Power ground (-)		
NTC	Temperature sensor (RNTC)		
SGND/Common	Signal ground		

The temperature protection has been implemented with an NTC resistor in series with a fixed resistor where the fixed resistor has a value 1.1 kOhm and the NTC has a value of 15 kOhm (e.g., Murata NCP15XW153E03RC or equivalent).

It is recommended to use solid wire AWG 20-22 (0.5 mm²-0.33 mm²) with suitable isolation (depending on the application). It is recommended to use Molex Lite-trap specification for strip length & tolerance for wiring (spec.= 8 +/-0.5 mm).



If a system consists of multiple FastFlex boards connected to a single driver:

- the first board connected to the driver is the master
- only this board is monitored by the NTC

© 2016 Philips Lighting Holding B.V. All rights reserved. Philips reserves the right to make changes in specifications and/or to discontinue any product at any time without notice or obligation and will not be liable for any consequences resulting from the use of this publication. philips.com/ledmodulesna



Philips Lighting North America Corporation 10275 W. Higgins Road, Rosemont IL 60018 Tel: 800-322-2086 Fax: 888-423-1882 Customer/Technical Service: 800-372-3331 OEM Support: 866-915-5886

Philips Lighting Canada Ltd. 281 Hillmount Rd, Markham, ON, Canada L6C 2S3 Tel. 800-668-9008

Multiple boards on one driver