

Interact Ready lighting

### Connected lighting made easy with Interact Ready

.....

Philips connected lighting that works with the Interact Pro app and portal

interact ready.

# Turn on a game-changer

Connected lighting helps installers to reduce cost to serve their customers and provide better service, and enables business owners to reduce the cost of operations while providing personalized lighting to their employees.

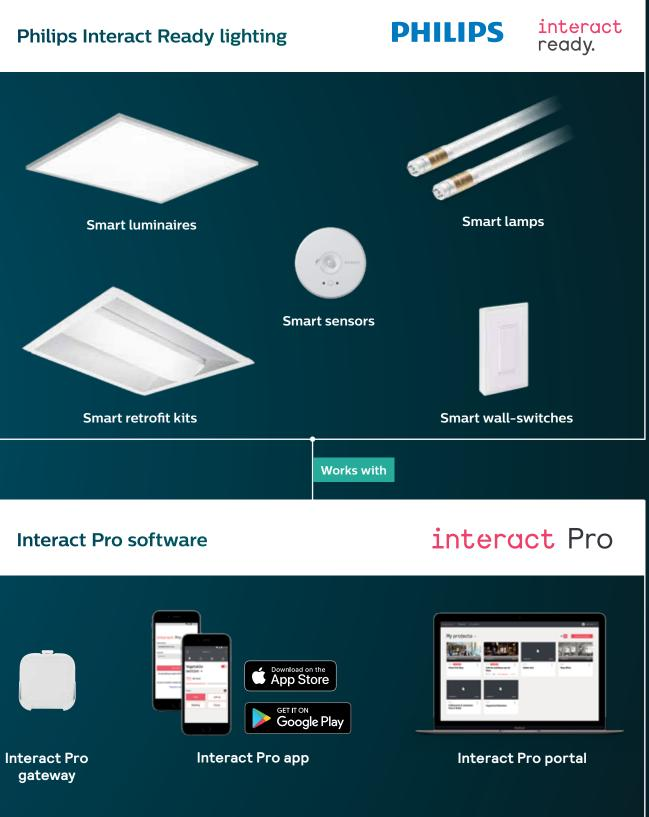
Philips Interact Ready lighting is a broad portfolio of wirelessly connected lighting products that includes luminaries, retrofit kits, lamps, sensors and wall switches that work seamlessly with **Interact** Pro's app and portal and offer the best choice for renovation or new construction projects.

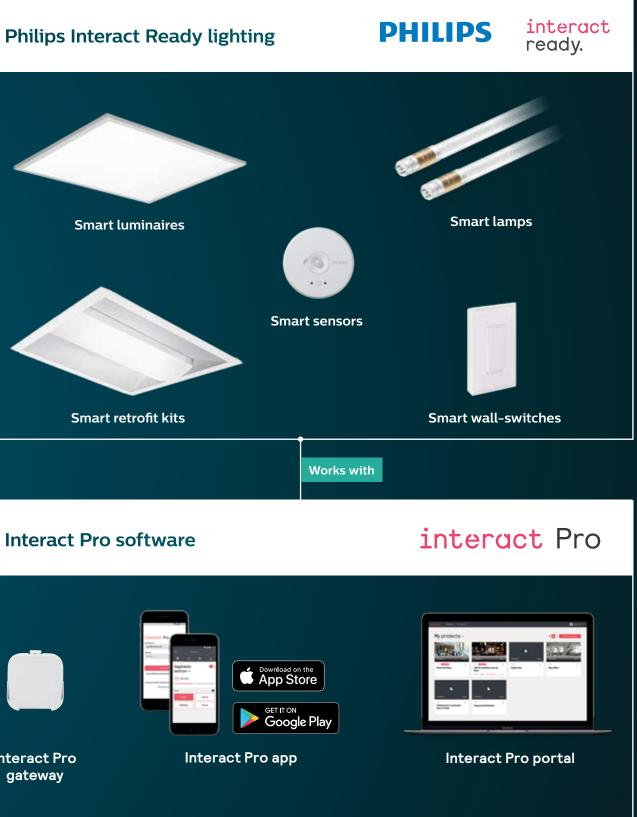
Philips Interact Ready lighting products are easy to install, they don't need any control cables, making it easy to set up without the need for any technical expertise.

Our light source solutions comply with most challenging codes and network lighting control requirements and qualify for maximum rebate potential.

Speak to your local sales representative for information on rebates that may apply in your region.

#### How the connected lighting system comes together





Apple and the Apple logo are trademarks of Apple Inc., registered in the U.S. and other countries and regions. App Store is a service mark of Apple Inc. Google Play and the Google Play logo are trademarks of Google LLC.



## Wherever you work, it works.

This energy-saving connected lighting system is especially suitable for small- to medium-sized businesses, such as offices, schools, warehouses and retail locations. Each gateway controls 200 light points, 15 sensors and 15 switches. Multiple gateways can be used at a customer site for multiple floors, areas, and adjoining structures.







Retail

Interact Pro adds a new level of connected lighting success to your business with the broadest portfolio of luminaires, retrofit kits and lamps. Introduce customers to the power of IoT possibilities and simplify your work at the same time.

#### Take on more projects, complete them faster and create partnerships that last. •

interact PHILIPS ready.

#### Philips Day-Brite/CFI FluxPanel LED recessed

2'X2', 2'X4', 1'X4' recessed, suspended and surface mount flat panel smooth gradient of light.




#### Philips Day-Brite/CFI FluxGrid LED recessed

2'X2', 2'X4', 1'X4' recessed troffer offers architectural appeal with two different lens styles, discrete air handling and access to the boards and driver from below.



#### Philips Day-Brite/CFI **EvoGrid LED recessed**

2'X2', 2'X4', 1'X4' architectural grade recessed troffer with large luminous area that minimizes apparent brightness compared to other based luminaires.



#### **Philips Lightolier** Calculite LED downlights

LED downlight features industry leading visual comfort (50° cut-off), excellent uniform illumination over time, and patented installation flexibility.

#### **Philips Lightolier** LyteProfile LED downlights\*

LED downlight that provide best balance of performance and price while still featuring Lightolier's easy installation and future proof architecture.



#### **Philips EvoKit LED** retrofit kits

2'X2' and the 2'X4' LED Retrofit Kits compatible with both standard and narrow T-grid are an energy efficient, easy to install solution to upgrade fluorescent troffers to LED.



#### Philips Ledalite FloatPlane LED suspended and wall

Interact ready 4 feet and 8 feet suspended architectural luminaire with sleek and sporty profile options, sky-high performance and ground level pricing make it easier than ever to integrate coast-to-coast style into your lighting design.

#### Philips Day-Brite/CFI FluxStream LED linear

A family of LED linear luminaires deliver high-quality, more uniform light versus fluorescents for a greater range of applications.



#### **Philips MasterConnect** TLED

2', 4' and U bent InstantFit T8 LED tubes are easy upgrade into Interact connected lighting systems. Remove the old fluorescent tubes, twist in these smart TLEDs and you're connected.







#### **Philips Lightolier** EasyLyte\* LED downlights

LED downlight that is the best choice for economy without sacrificing ease of installation or performance

### Philips MasterConnect TLED

#### with Integrated Motion Sensing\*

4' InstantFit T8 LED tubes offer the same features found in MasterConnect smart TLEDs, with the addition of integrated motion sensing. These tubes create a distributed sensing network – motion sensing in every fixture.

#### Philips sensors

ailable in 4" 6

Wireless Occ sensor (OCC SENSOR IA CM IP42 WH 10/1) or wireless Day/ Occ sensor (OCC MULTI SENSOR IA CM WH 10/1).



#### **Philips switch**


Philips <u>UID8451/10</u> ZigBee Green Power wireless switch and dim 2-button selector



## Built for **success**

Philips offers an extended portfolio of indoor luminaires available through our specials process – see below for a sampling of products. Our commitment is to have our entire product portfolio connected or connectable by 2020.

Contact a Signify representative for additional offerings and availability.



### Stand out and grow your business

Contact your local Philips sales representative or Agency for sales tools, training sessions and a live demonstration to transition your business into the differentiated, value-added world of connected lighting systems.

Visit **philips.ca/interact-ready** and sign up for more info and special offers.

© 2018 Signify Holding. All rights reserved. Signify reserves the right to make changes in specifications and/or to discontinue any product at any time without notice or obligation and will not be liable for any consequences resulting from the use of this publication..

PLt-18120BR CAN 10/18 philips.ca/interact-ready



Philips Lighting North America Corporation 200 Franklin Square Drive Somerset, NJ 08873 Tel. 855-486-2216 Philips Lighting Canada Ltd. 281 Hillmount Rd, Markham, ON, Canada L6C 2S3 Tel. 800-668-9008